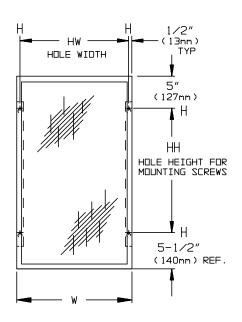
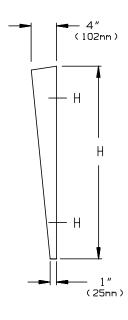
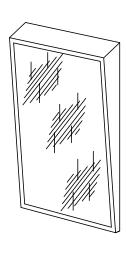
М	ODEL No:	0535	
IS	SUED:	1-87	
R	EVISED:	9-04	

## FIXED ANGLE TILT MIRROR







## **SPECIFICATION**

Fixed Angle Tilted Mirror shall be fabricated of alloy 18-8 stainless steel, type 304, 20 gauge. Face shall be one piece construction free of miters or spot welded seams. All exposed surfaces shall have Nº 4 satin finish and be protected during shipment by plastic PVC film easily removable after installation. Concealed tamper resistant locking devices shall be provided. Mirror shall be \_\_\_\_\_\_(INSERT GLAZING OPTION) and shall be warranted for 15 years against silver spoilage. Mirrors shall be supplied as standard with glazing option 'A ´. For a complete description and other choices of glazing options, see the Mirror Glazing OPTIONS Chart.

## **INSTALLATION**

Unit is surface mounted on wall or partition using four (4)  $N^0$  10 self tapping screws (by others). Mounting holes through back are "keyhole" slots for hanging unit on pre-installed screws. Unit requires 5/8'' (16mm) clearance at top to engage screws in keyhole slots. For compliance with ADA Accessibility Guidelines, bottom of reflecting surface should be installed 40" (1016mm) max. above finished floor.

## **AVAILABLE MODELS**

MODEL	DIMENSIONS				
NUMBER	W	Н	HW	НН	
0535-1630	16" (406mm)	30''(762mm)	15‴ (381mm)	19-1/2'''(495mm)	
0535-1824	18‴ (457mm)	24'''(610mm)	17‴ (432mm)	13-1/2‴(343mm	
0535-1830	18"" (457mm)	30'''(762mm)	17‴ (432mm)	19-1/2 <b>"</b> (495mm)	
0535-1836	18‴ (457mm)	36‴(914mm)	17‴ (432mm)	25-1/2‴(648mm	
0535-2430	24" (610mm)	30 <b>**</b> (762mm)	23''' (584mm)	19-1/2 <b>**</b> (495mm)	
0535-2436	24"' (610mm)	36'''(914mm)	23‴ (584mm)	25-1/2 <sup>m</sup> (648mm)	